

Uniscan InTrack – A minimalist and multi-talented

The specialist for galleries with flush-track adapter

Compact, flexible and easy to handle: Uniscan brings maximum quality of light to sophisticated art galleries and museums. The neutral, cylindrical shape blends into spaces of all styles and the Intrack adapter nestles flush into the track. Adaptability is a key feature of Uniscan, because every exhibition needs different light. Light distributions can be changed at any time thanks to the interchangeable lens units. The darklight lenses give the Uniscan spotlights a magical appearance. Tunable white and wireless control via Casambi Bluetooth make it possible to interactively design with light colours and dimming values. Further dimming options and interfaces with interchangeable control units ensure future-proof connectivity.





Structure and characteristics The features described here are typical of products in this range. Special ver-sions may offer additional or varying features. A comprehensive description of the features of individual products can be found on our website.

1 ERCO lenses

- Made of optical polymer Darklight lenses: narrow spot, spot, flood, wide flood or extra wide flood
- Spherolit lenses: oval flood, oval wide flood or wallwash Zoom lenses: zoom spot or zoom
- oval; continuously focusable
- Projection lenses: narrow framing or wide framing; continuously focusable

2 Lens unit

- Rotatable through 360° Polymer, white or black
- Contour spotlights with framing attachment

3 ERCO LED-module

- High-power LEDs: warm white (2700K or 3000K), neutral white (3500K or 4000K), tunable white (2700-7500K) or RGBW Collimating lens made of optical
- polymer
- 4 Housing and bracket White (RAL9002), black or silver Die cast zinc or cast aluminium,
 - powder-coated Pivotable 0°–90°
- Bracket: cast aluminium/polymer; rotatable through 360° on adapter

- 5 Control gear
 On-board Dim, Multi Dim, Multi Dim+On-board Dim, Casambi Bluetooth or Zigbee
 Multi Dim version: DALI dimmable, Push Dim or dimming with external dimmers (loading edge dreating)
- dimmers (leading edge-/trailing edge-/ universal dimmer) possible On-board Dim version: rotary control for control of brightness on the luminaire

6 ERCO Intrack adapter

Variants on request - Housing: 10,000 further colours Please contact your ERCO consultant.



Design and application: www.erco.com/uniscan-intrack



Darklight lens The Darklight lens not only creates a magical impression with just one light point. It also features precise, uniform light distributions, wide flexibility in the selection of beam characteristics and state of the art efficiency.



Contour spotlights

Framing attachments enable a sharply defined light beam. In this way fascinating effects can be created with contour spotlights, where crisply illuminated pictures appear to illuminate from within.



Zoom spotlights

The light beam diameter can be infinitely adjusted from spot (15°) to wide flood (65°) by simply turning the lens. Zoom spotlights are particularly suitable for illuminating areas with changing exhibits and merchandise.



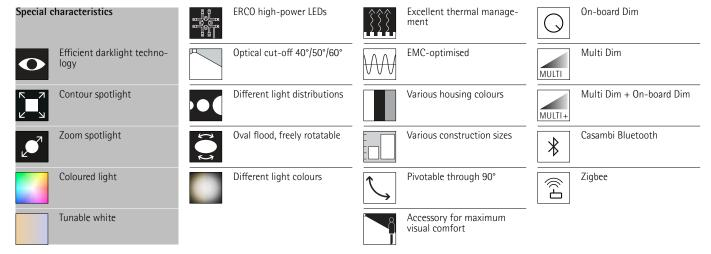


Coloured light

Using coloured light, the environment can be designed and transformed with either subtle or dramatic contrasts. LEDs enable you to generate coloured light very efficiently and flexibly.

Tunable white technology

Just as the colour temperature outdoors changes continuously during the day, the colour temperature of the lighting can be adjusted indoors to e.g. support lighting con-cepts for Human Centric Lighting.

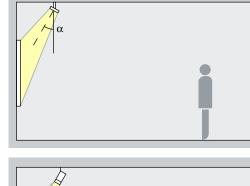


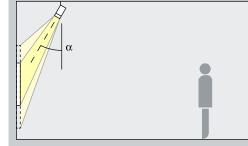
Uniscan InTrack for track 220-240V – Luminaire arrangement

Zoom spotlights

Zoom spot, Zoom oval

Spotlights Narrow spot, Spot, Flood





Accentuation

Works of art, merchandise and architectural details are effectively accentuated with Uniscan. The ideal angle of tilt (α) for this is around 30°. The object is modelled without distorting the effect as a result of excessive shadowing. It also prevents shadows cast by the observer.

Arrangement: $\alpha = 30^{\circ}$

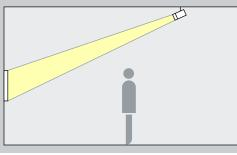
Accentuation

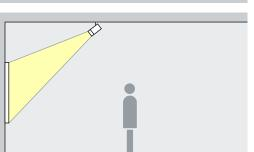
Zoom spotlights feature a continuously adjustable beam angle. With the spot to wide flood zoom range, smaller works of art can be accentuated effectively at an inclination angle (α) of approximately 30°. The oval zoom is suitable for linear works of art. The object is modelled without distorting the effect as a result of excessive shadowing. It also prevents shadows cast by the observer.

Arrangement: $\alpha = 30^{\circ}$

Contour spotlights

Narrow framing, Wide framing





Projection

Contour spotlights generate freely adjustable, crisp-edged light beams. As a result fascinating effects can As a result fascifiating effects can be created where pictures appear to illuminate from within. Select narrow framing to accurately illuminate small exhibits from a long distance and wide framing to accurately illuminate large exhibits from a short distance.



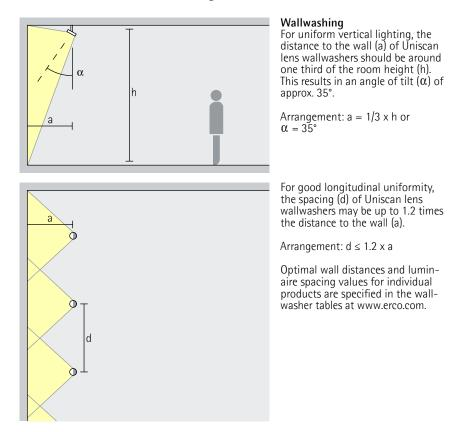
Wide flood, Extra wide flood, Oval wide flood, Oval flood

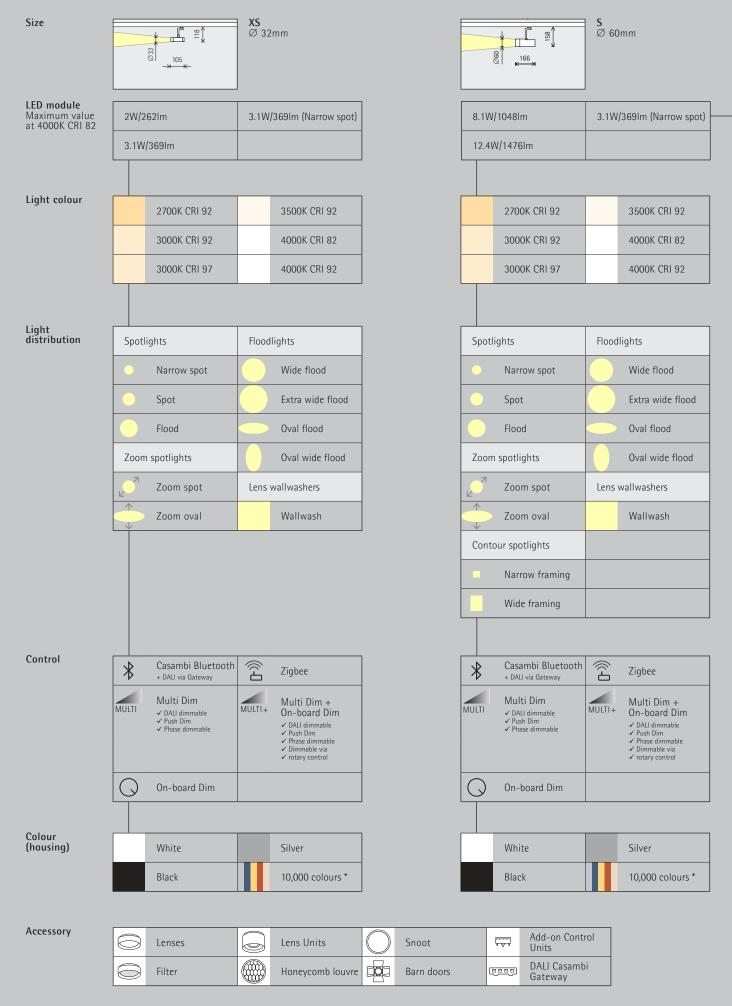
Washlighting The ideal angle of tilt (α) for floodlighting objects with a long, square shape, e.g. pictures, sculptures or merchandise displays, is around 30°

Arrangement: $\alpha = 30^{\circ}$

Uniscan InTrack for track 220-240V - Luminaire arrangement

Lens wallwashers Wallwash



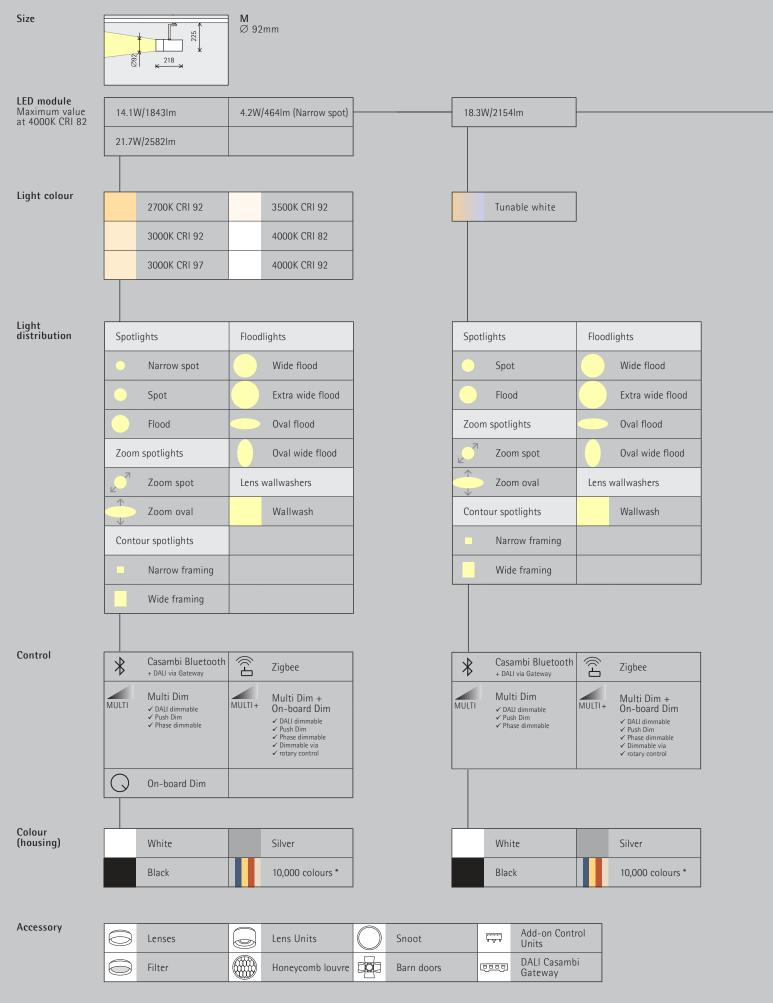


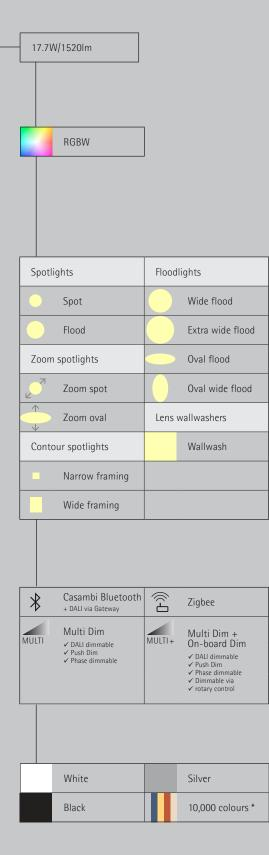


Article numbers and planning data: www.erco.com/022634

Design and application: www.erco.com/uniscan-intrack







* available on request

Article numbers and planning data: www.erco.com/022634

Design and application: www.erco.com/uniscan-intrack



